

INVESTOR REPORT

BARTIZAN GLOBAL CAUTIOUS SHARE PORTFOLIO

29 February 2024

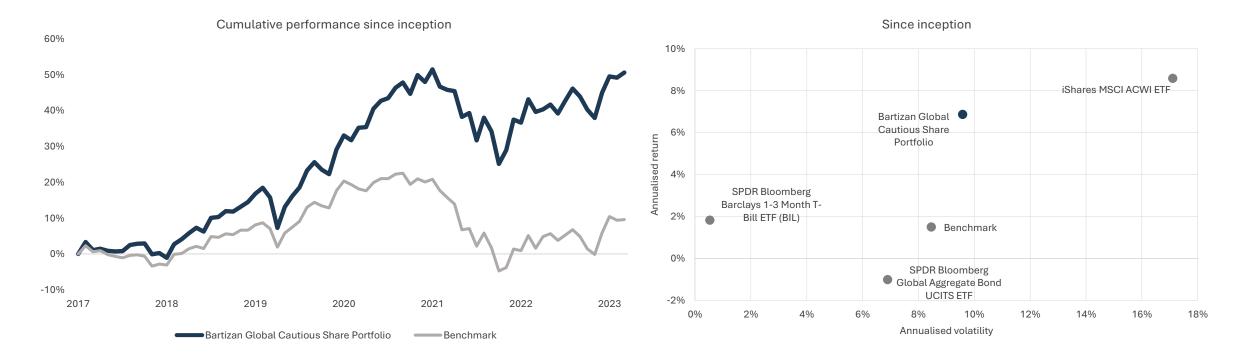
Portfolio detail

Objective	To provide a balance between long term capital appreciation and income, with an emphasis on income, by investing in a combination of asset classes including equities, fixed income and cash with the potential for low to moderate levels of price fluctuations
Return expectations	Global inflation + 1% per annum, net of fees, measured over rolling 3-year periods
Risk tolerance	The solution aims to maintain an overall level of annualized volatility of between 20% to 40% relative to the annualized volatility of global equities, when measured over a period of 36 months
Time horizon	This solution is suitable for investors with a time horizon of three years or longer
Liquidity	The solution will invest in instruments that are listed on recognized stock exchanges, and under normal market conditions, the solution should be able to be fully liquidated within 2 to 3 working days
Reporting Currency	US Dollar
Constraints	None
Inception date	1 January 2018
Benchmark	25% Global Equity (iShares MSCI ACWI ETF) & 75% Global Bonds (SPDR Bloomberg Global Aggregate Bond UCITS ETF)

Performance



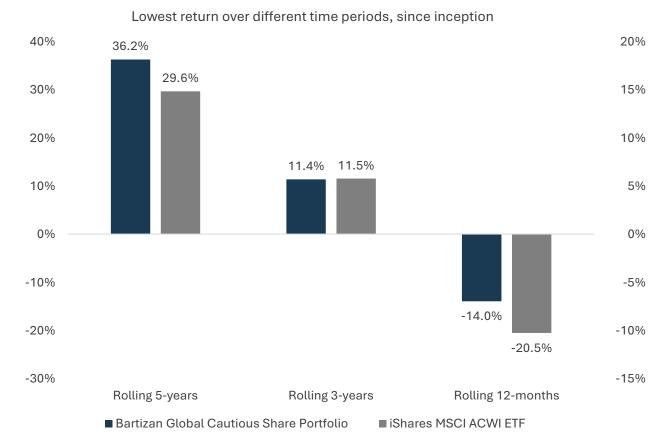
Investment performance USD – 29 February 2024	Since Inception	5 Years	3 Years	1 Year
Bartizan Global Cautious Share Portfolio	6.8%	7.7%	3.7%	7.9%
Benchmark	1.5%	1.8%	-2.5%	7.9%



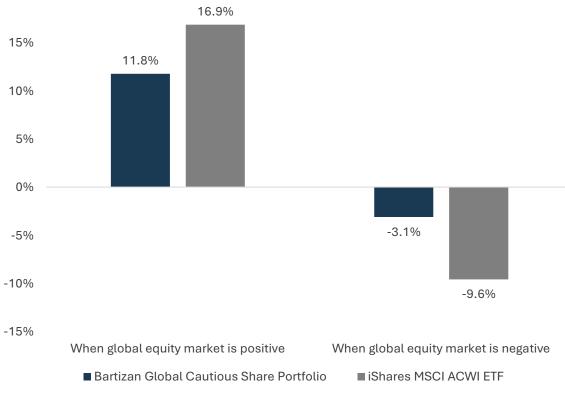
3

Risk analysis relative to global equities





Average return over 12-months, since inception



Portfolio target allocations



Global Cash	16.25%
SPDR Bloomberg Barclays 1-3 Month T-Bill ETF	16.25%
Global Government Bonds	21.25%
iShares 1-3 Year Treasury Bond ETF	3.50%
iShares 20+ Year Treasury Bond ETF	5.25%
iShares Emerging Asia Local Govt Bond UCITS	12.50%
Global Investment Grade Bonds	21.00%
iShares Core Global Aggregate Bond UCITS ETF	10.50%
Vanguard Short-Term Corporate Bond ETF	10.50%
Global High Yield Bonds	8.75%
iShares 0-5 Year High Yield Corporate Bond ETF	8.75%
Hedge Fund	5.75%
Unlimited HFND Multi-Strategy Return Tracker ETF	5.75%

Global Property	1.00%
Equinix, Inc.	0.50%
Digital Realty Trust, Inc.	0.50%
Commodities	1.50%
BlackRock World Mining Trust plc	0.75%
iShares Physical Gold ETC	0.75%
Global Listed Infrastructure	3.00%
iShares Global Infrastructure UCITS ETF	1.50%
U.S. Infrastructure Development ETF	1.50%
Global Listed Private Markets	1.50%
Partners Group Holdings AG	0.30%
Apollo Global Management Inc	0.30%
KKR & Co	0.30%
Brookfield Corp	0.30%
Blackstone Group	0.30%

Portfolio target allocations

bal Equity	20.00%
artizan Capital Global Equity Share Portfolio	12.00% 11.25%
artizan Capital Value Composite	
Global X U.S. Cash Flow Kings 100 ETF	1.50%
JPMorgan Equity Premium Income ETF	1.50%
Pacific Horizon Investment Trust PLC	2.00%
Royce Value Trust Inc	1.00%
Smithson Investment Trust	1.00%
TotalEnergies SE Sponsored ADR	0.20%
Shell PLC Sponsored ADR	0.20%
BP p.l.c. Sponsored ADR	0.20%
Exxon Mobil Corporation	0.20%
Chevron Corporation	0.20%



PORTFOLIOS AVAILABLE VIA THE FOLLOWING ACCREDITED FINANCIAL ADVISORS



Eras Venter

Adfinity Financial Services FSP number: 2758 Eras@adfinity.co.za T. 021-975-8174 M. 083-457-0925



Johann de Clerk

Adfinity Financial Services FSP number: 2758 Johann@adfinity.co.za T. 021-914-6863 M. 082-578-5897



Jurie van Dyk

Effective Decision Making FSP number: 44331 Jurie@edmwealth.co.za T. 021-910-5516 M. 076-371-7877



Gawie Minnaar

Adfinity Financial Services FSP number: 2758 Gawie@adfinity.co.za T. 021-914-6863 M. 076-416-9664



Diekie Kruger

Subventum Financial Services FSP number: 24203 Diekie@subventum.com T. 021-975-8174 M. 083-457-0925



Kosie Janse van Rensburg

Adfinity Financial Services FSP number: 2758 Kosie@adfinity.co.za T. 021-914-6863 M. 082-509-2998

DISCLAIMER AND NOTES

The information and opinions contained in this document are recorded and expressed in good faith and in reliance on sources believed to be credible. No representation, warranty, undertaking or guarantee of whatever nature is given on the accuracy and/or completeness of such information or the correctness of such opinions. Bartizan Capital will have no liability of whatever nature and however arising in respect of any claim, damages, loss or expenses suffered directly or indirectly by the investor or the investor's financial advisor acting on the information contained in this document. Furthermore, due to the fact that Bartizan Capital does not act as the investor's financial advisor, they have not conducted a financial needs analysis and will rely on the needs analysis conducted by the investor's financial advisor. Bartizan Capital recommend that investors and financial advisors take particular care to consider whether any information contained in this document is appropriate given the investor's objectives, financial situation and particular needs in view of the fact that there may be limitations on the appropriateness of any advice provided. No guarantee of investment performance or capital protection should be inferred from any of the information contained in this document.

Returns are gross of fees, custody and brokerage. Returns are calculated on the target weightings of the underlying securities of the model portfolio, as at the beginning of each month. For periods greater than one year the returns have been annualised.

Source: Performance sourced Factset

Bartizan Capital is an authorized Financial Service Provider, FSP number: 48450.